This article was downloaded by: On: *26 January 2011* Access details: *Access Details: Free Access* Publisher *Taylor & Francis* Informa Ltd Registered in England and Wales Registered Number: 1072954 Registered office: Mortimer House, 37-41 Mortimer Street, London W1T 3JH, UK



# Liquid Crystals

Publication details, including instructions for authors and subscription information: http://www.informaworld.com/smpp/title~content=t713926090

# **From laterally branched mesogens to novel twin molecules** W. Weissflog<sup>a</sup>; D. Demus<sup>b</sup>; S. Diele<sup>b</sup>; P. Nitschke<sup>b</sup>; W. Wedler<sup>b</sup> <sup>a</sup> VEB Laborchemie Apolda, BT Spezialchemie Leipzig, Leipzig, G.D.R. <sup>b</sup> Sektion Chemie, Martin-Luther-Universität Halle, Halle, G.D.R.

To cite this Article Weissflog, W., Demus, D., Diele, S., Nitschke, P. and Wedler, W.(1989) 'From laterally branched mesogens to novel twin molecules', Liquid Crystals, 5: 1, 111 – 122 To link to this Article: DOI: 10.1080/02678298908026354 URL: http://dx.doi.org/10.1080/02678298908026354

# PLEASE SCROLL DOWN FOR ARTICLE

Full terms and conditions of use: http://www.informaworld.com/terms-and-conditions-of-access.pdf

This article may be used for research, teaching and private study purposes. Any substantial or systematic reproduction, re-distribution, re-selling, loan or sub-licensing, systematic supply or distribution in any form to anyone is expressly forbidden.

The publisher does not give any warranty express or implied or make any representation that the contents will be complete or accurate or up to date. The accuracy of any instructions, formulae and drug doese should be independently verified with primary sources. The publisher shall not be liable for any loss, actions, claims, proceedings, demand or costs or damages whatsoever or howsoever caused arising directly or indirectly in connection with or arising out of the use of this material.

## From laterally branched mesogens to novel twin molecules

by W. WEISSFLOG

VEB Laborchemie Apolda, BT Spezialchemie Leipzig, DDR-7030 Leipzig, G.D.R.

and D. DEMUS, S. DIELE, P. NITSCHKE and W. WEDLER

Martin-Luther-Universität Halle, Sektion Chemie, DDR-4020 Halle, G.D.R.

Extending a design concept for liquid-crystalline compounds with large lateral substituents, we have synthesized several new variants of twin compounds: lateral-terminal flexible bound, and lateral-lateral flexible bound with and without ring systems in the flexible spacer. X-ray investigations of the nematic phases of several new compounds proved the occurrence of reflections that are incompatible with the simple molecular dimensions. Models in which the two halves and ring-containing spacers of the twins are nearly parallel to one another can explain the experimental facts, assuming an interdigitation of the molecules in the nematic state. Several new compounds form nematic glass phases at about room temperature.

#### 1. Introduction

The investigation of the relationship between molecular structure and properties in liquid-crystalline twin compounds is of real interest. The twins may be considered as prepolymers which are well suited for theoretical modelling. In addition to the chemical structure and the geometrical shape of the mesogenic units, the nature of their linking has a marked influence on the mesogenic behaviour. Scheme 1 displays some of the variants of how the two mesogenic units may be linked.

In the twins of type A the two mesogens are linked terminally by a flexible spacer. Twins of this kind have been known for a long time, thus 65 years ago Vorländer [1] reported the strong alternation of the clearing temperatures with the length of the spacer in such structures. Now numerous publications about twins of this type are known [2–7] because they are interesting as model compounds for main chain polymers. There are also conformational analyses by means of deuterium N.M.R. spectroscopy in compounds with deuteriated spacers [8, 9].

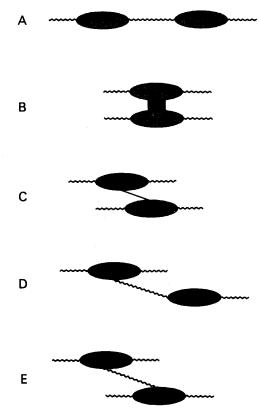
Malthete and co-workers [10, 11] synthesized twins of type B by four-fold acylation of 1,4,5,8-tetrahydroxy-naphthalene or -anthraquinone with appropriately substituted benzoyl chlorides. The authors first created the designation Siamese twin which was applied by Griffin *et al.* [12, 13] to structures of type C. Here both the mesogenic units are linked by a methylene group; that is, by a relatively rigid segment.

Numerous investigations concerning the conformation indicate that the molecules exist in the most extended form as sketched in scheme 1. Dehne *et al.* [14] recently described twins of type C which are ligated by thio, sulphinyl and sulphonyl bridges. The mesogenity increases with the oxidation number of sulphur in these compounds.

#### 2. Results and discussion

#### 2.1. Phase behaviour

In the twins of types A-C both mesogenic units in the most cases are identical (an exception are the very recently published unsymmetrically substituted hexanes [7]);



Scheme 1. Some variants of linking two mesogenic groups in twin molecules.

however, our novel variant D allows the convenient synthesis of non-symmetrically constructed twins. The results reported here are derived from our systematic investigation of the structure-properties relationships in liquid-crystalline compounds with long chain terminal and lateral substituents [15].

The nematic properties of the laterally alkyl substituted compounds I and the former unknown trend of the clearing temperatures in the homologous series with increasing lateral chain length could be explained by assuming that the lateral substituents are oriented approximately parallel to the molecular long axis. In addition compounds with bulkier lateral substituents, e.g. *t*-butyl II [16] or di-alkyl ketoxim esters III [17], may be mesogenic.

$$R^{1} - C_{n}H_{2n+1} = \begin{bmatrix} 15 \\ 16 \end{bmatrix}$$

$$II = -t - butyl = \begin{bmatrix} 16 \\ 16 \end{bmatrix}$$

$$III = -t - butyl = \begin{bmatrix} C_{n}H_{2n+1} & [17] \\ -COO - N = C & \\ C_{n}H_{2n+1} & \\ IV = -x - O - R^{2} & \\ R^{3} = R^{4} & \\ IV = \begin{bmatrix} 18 \\ 18 \end{bmatrix}$$

Novel twin molecules

Recently we described the new liquid crystals IV in which cyclic moieties (aromatic, cycloaliphatic or heterocyclic rings) are laterally bound by a flexible spacer to threering compounds [18]. These substances exhibit unexpectedly high clearing temperatures, especially if the aliphatic spacer is odd numbered with at least three segments. In these cases the cyclic moiety itself may be substituted in a different manner. In the 4 position of the lateral phenyl ring, *n*-alkyl, *n*-acyl and *n*-alkyloxy groups as well as small polar groups (halogen, nitro and cyano) increase the clearing temperatures. By further development of this concept we have synthesized the nonsymmetrical twin molecules of type D. These are characterized by the terminal binding of a mesogenic two- or three-ring systems by means of an odd spacer at the middle ring of a three-ring compound. Thus a lateral-terminal binding of the two mesogens according to type D results.

Table 1 presents the compounds 1-7 in which the lateral mesogens are phenyl 4-*n*-alkyloxybenzoates coupled by a methylenoxycarbonyl spacer with the phenylene-1,4-bis-(4-*n*-octyloxybenzoate). In this series, below the enantiotropic nematic phases additional monotropic smectic C phases exist. Surprisingly the clearing temperatures are nearly independent on the length of the alkyloxy chain.

Table 1.4-(4-n-Alkyloxybenzoyloxy)-benzyl 2,5-bis(4-n-octyloxybenzoyloxy)-benzoates; tran-<br/>sition temperatures are in °C.

H <sub>17</sub> C80	-(_)-co.o-(	$\leq$		с <sub>8</sub> н <sub>17</sub> 0.0с-{	))-(	⊃C <sub>n</sub> H <sub>2n+1</sub>	I
No.	n	C	S <sub>C</sub>		N		I
1	4	•	121	-	•	152.5	•
2	5	•	120 (•	58·5)	۲	153	•
3	6	۲	110 (•	77.5)	۲	153-5	•
4	7	٠	108 (●	83)	٠	152	•
5	8	•	- 99 (́•			151.5	•
6	9	۲	- 99 (•	93)	۲	149.5	•
7	10	•	103 (			148.5	•

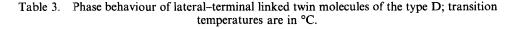
Table 2 lists the transition temperatures of compounds with different numbers of benzoyloxy groups in the lateral part of the molecule. These examples demonstrate the transition from the lateral aryl substituted compound 8 [18] to the twins 5 and 9. Addition of a benzoyloxy group increases the clearing temperatures by about 45 K.

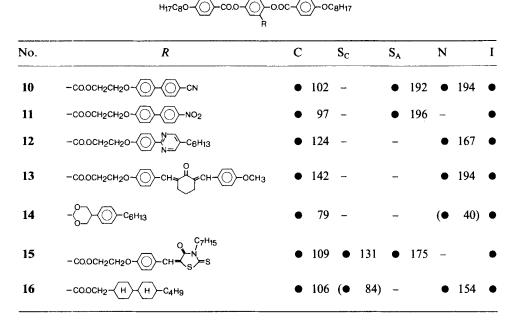
Table 2. The transition from lateral aryl substituted mesogen to novel twins; transition temperatures are in °C.

	н <sub>17</sub> С80-()-С		ос-() осн <sub>2</sub> -(	−ос <sub>8</sub> н <sub>17</sub> ∑{0.ос-{(	∋}_ос <sub>8</sub> н₁7	
No.	n	С	S <sub>c</sub>	N	I	
8	0				104 •	[18]
5 9	1 2		99 (• 8 30 <sub>(</sub> -		151·5 ● 197 ●	

In compound 9 the clearing temperature is higher than that of the unsubstituted phenylene-1,4-bis-(4-*n*-octyloxybenzoate), namely 194.9°C.

Table 3 gives further examples for compounds of the novel type D. In order to allow a better comparison the basic mesogen has been kept constant, only the lateral mesogenic moieties being changed. In the biphenyl derivatives 10 and 11 the  $S_A$  phase dominates because of the strongly polar nitro and cyano substituents. In the lateral aryl substituted liquid crystals we have already found and discussed an analogous relationship [19]. The nematic phases of the phenylpyrimidine 12 and the cyclohexanone derivative 13 can be supercooled to room temperature. According to our structure concept the lack of the spacer in the phenyldioxane derivative 14 strongly suppresses the mesomorphic properties. The benzylidene rhodamine derivative 15 is the only known twin with the polymorphism  $S_C$ ,  $S_A$ . In the compound 16 the lateral mesogen contains alicyclic rings. These examples demonstrate the advantages of our structure concept for the convenient synthesis of non-symmetric twin compounds.





The clearing temperature is determined by the structures of the mesogenic units as well as the nature and the length of the spacers. The coincidence of the clearing temperatures of compounds 9-11 and 13 with that of the basic compound hydroquinone bis-(4-*n*-octyloxybenzoate) is by chance and is not a limiting value which could not be exceeded.

With the exception of 14 the compounds can be synthesized by reaction of the appropriate intermediate product containing a hydroxy group with 2,5-bis-(4-*n*-octyl-oxybenzoyloxy)-benzoylchloride. The reaction of the same acid chloride with the appropriate bifunctional intermediates yields lateral-lateral bound twins of type E.

In compounds 17-25 (see table 4) two three-ring mesogens are bound by a flexible aliphatic spacer. Figure 1 shows the transition temperatures of a homologous series

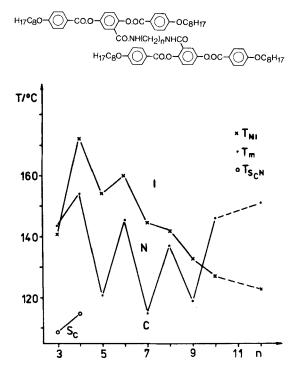


Figure 1. Phase behaviour in the homologous series of the  $\alpha,\omega$ -bis-[2,5-bis-(4-n-octyloxybenzoyloxy)-benzamido]-alkanes; (compounds 17-25).

Table 4. α,ω-Bis[2,5-bis(4-n-octyloxybenzoyloxy)-benzamido]-alkanes; transition temperatures are in °C.

н17080-0-000-000-000-0008н17

No.	n	C		Sc		N		J
17†	3	٠	143	(●	109	٠	141)	(
18	4	•	154	(•	115)	۲	172.5	•
19	5	•	121	() (	80.5)	•	154	•
20	6	•	145.5		-	۲	160	•
21	7	•	115		-	۲	144.5	•
22‡	8	•	137		-	•	142	•
23	9	•	119		-	۲	132.5	•
24	10	•	146		-	(●	127)	•
25	12	•	151			(•	123)	•

D.S.C. investigation:

 $^{\dagger}\Delta H_{\rm m} = 48.7 \,\mathrm{kJ \, mol^{-1}}, \qquad \Delta H_{\rm NI} = 3.49 \,\mathrm{kJ \, mol^{-1}},$   $\Delta C_{\rm p} = 122 \,\mathrm{J \, mol^{-1} \, K^{-1}}.$ 41°C, glass transition at

 $\pm \Delta H_{\rm m} = 85.0 \,\rm kJ \, mol^{-1}$ ,  $\Delta H_{\rm NI} = 3.40 \,\rm kJ \, mol^{-1}$ , no glass transition above room temperature.

resulting from the increasing length of the alkyl chain of the spacer. All of the compounds are nematic and the lower members exhibit, additionally, monotropic  $S_C$  phases. The alternating clearing curve shows a decreasing trend. The melting temperatures alternate in the same sense, although this is much more pronounced.

In compound 17 a transition to a nematic glass has been observed above room temperature. This transition is indicated by a typical decrease of the heat capacity in the D.S.C. run at decreasing temperature. As the investigation of compound 22 proves that this transition temperature is lower in the higher members of the series.

The spacer connecting the two mesogens may contain cyclic segments without loss of the liquid-crystalline properties. In table 5 some examples of this kind are listed. Starting from our structure concept that the three-ring compound and the lateral cyclic segment should be connected by an odd spacer, we have synthesized by double use of this principle the mesogens 26-31 which possess high clearing temperatures. The phenyl ring localized in the spacer may be laterally substituted itself, as several examples in table 5 prove.

Compared with the phenylene compound 26 the chloro and methyl substituent in compounds 27 and 28 respectively causes a depression of the clearing temperature by about 15 K, and the ethyl group in 29 causes one of 29 K. These values are markedly lower than those obtained by lateral substitution of the 1,4-phenylene-bis-(4-n-octyl-oxybenzoates) with the same substituents [2]. The relatively small disturbing effect of the lateral substituents is emphasized by the mesogenic properties of 31 with a 2,5-dimethoxy-1,4-phenylene segment in the spacer.

The cyclic segment in the spacer may be modified in many ways by different substituents as well as by the use of alicyclic and heterocyclic ring systems. A further aspect is indicated by compound 32. Here the spacer contains a moiety which is mesogenic itself. Comparing 26 with 32 it can be seen that the exchange of a 1,4-phenylene ring by a biphenyl-4,4'-ylene segment enhances the clearing temperature by 19 K. The syntheses and properties of such mesogenic triplets will be published elsewhere [20].

Another feature of compounds of type E is worth mentioning. As the results listed in table 5 prove, these substances tend to have glass transitions at about room temperature. The glass transitions have been detected by D.S.C. investigations which show typical jumps in the heat capacity curves. Also microscopic inspection proves the existence of a rigid birefringent medium with typical nematic textures at temperatures below  $T_g$ .

#### 2.2. X-ray investigations

Since the time of Vorländer [1] it has been known that the constituent molecules of calamitic liquid crystals should have an elongated rod-like shape. The mesomorphic behaviour of compounds with long lateral substituents can be explained by assuming an approximately parallel orientation of the lateral substituents with respect to the long axis of the basic molecule. The novel twin compounds (see tables 4 and 5) deviate markedly from the classical rod-like shape, so a straightforward explanation of their mesomorphic properties is not possible.

In order to obtain information about the structure of the nematic phases and the effective molecular shapes we have performed X-ray investigations on the nematic phases of several twin compounds. The investigations have been performed with a flat film method using oriented samples. The orientation was achieved with varying

280-(O)-000-(O)-008-(O)-008	H17C80-{
H17C80-	H <sub>17</sub>

		Microscopic data	pic data		D.S.C. investigation	tigation	
No.	X	C	Π	$\Delta H_{\rm m}/{\rm kJ}{ m mol}^{-1}$	$\Delta H_{\rm NI}/{\rm kJ}{ m mol}^{-1}$	$T_{\rm g}/^{\rm o}{\rm C}$	$\Delta C_p/JK^{-1}mol^{-1}$
26		• 135 •	159 ●	55.3	5.02	16	550
27	-соосн <sub>2</sub> сн <sub>2</sub> о-(О)-осн <sub>2</sub> сн <sub>2</sub> оос- Сі	• 127 •	145 ●	69-2†	3.38	12	554
28		• 125 •	144 ●	45-8	4-67	12	370
50		• 108	130 ●	43.2	3-84	10	560
30	с <sub>2</sub> н5 - соосн <sub>2</sub> -())- сн <sub>2</sub> аос-	• 120 •	158 ●	ł	I	I	I
31	H <sub>3</sub> CO - COOCH2 - O- CH2OOC -	• 142 (• 130)	• 130) •	75.7	3-54	17	300
32		• 113 •	178 ●	50-7	4-25	21	475
	† Twc ‡ Alm	<sup>†</sup> Two melting peaks; cooling rates: 40 K min. <sup>‡</sup> Almost no crystallization during heating; he	s; cooling rate ization durin	<sup>†</sup> Two melting peaks; cooling rates: 40 K min. <sup>‡</sup> Almost no crystallization during heating; heating rates: 20 K min.	tes: 20 K min.		

Novel twin molecules

117

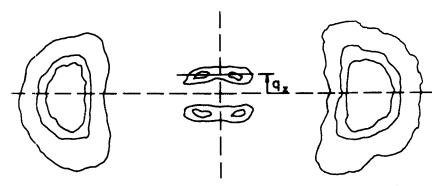


Figure 2. Schematic representation of an X-ray pattern for the nematic state of compounds 17–25.

success by means of a magnetic field (about 1.5 T). In well oriented samples a pattern, sketched in figure 2, was obtained. The scattering vector, **q**, of the four diffuse spots, its component in the z direction,  $q_z$  (which is the direction of the magnetic field), and its angle with the z direction have been evaluated. The  $q_x$  vector corresponding to the outer diffuse scattering on the equator does not show any pecularities compared with conventional mesogenic substances.

#### Compounds 17-25

In some members of this series a strong tendency to decompose during the investigation was found; however, typical X-ray patterns were maintained. The patterns suggest the appearance of skewed cybotactic groups [21], especially in the low temperature range of the nematic phases. The tilt angle between the building units (twins) of the groups and the normal to the groups has been estimated to be about 39° in all members. Furthermore, the thickness of the cybotactic groups and therefore also the lengths d' of the constituent units (measured by  $q_z$ ) have been found to be independent of the length of the spacer. A value of 3.45 nm was obtained for d'. These experimental results require a model of the molecule in which the linking alkyl chains do not influence the effective length of the twin. However, value of d' is incompatible with the length of one half of the twin. The molecular model shown in figure 3 should

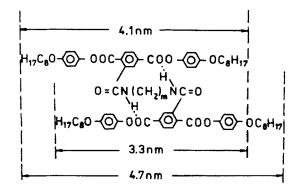


Figure 3. Molecular model of compounds 17-25 in the nematic phase.

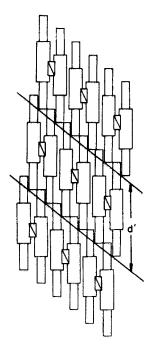


Figure 4. Structural model of cybotactic groups. The symbol \(\Sigma\) denotes the bridge.

account for our observations. We assume that the proposed effective molecular shape is stabilized by hydrogen bonds between the amino group of the bridge and the carboxylic group of the opposite part of the molecule. The linking alkyl chains are assumed to be arranged outside of the twin plane in a ball-like conformation. A structural model of the nematic phase (see figure 4) constituted of these building units and based on a dense packing contains the observed density period and explains the appearance of the cybotactic groups. The shortening of the period d' with respect to the shortest molecular length is caused by the interdigitation of the terminal alkyl chains.

#### Compounds 26, 27, 29 and 32

The X-ray patterns of these compounds contain a very similar feature as described for 17-25. The  $q_z$  vector in the nematic phase of 25 gives a value of 3.7 nm, independent of the temperature. The corresponding length can be found in the molecular model as sketched in figure 5. This conformation of the molecule is based on the assumption that the aromatic moieties of the two halves of the molecule as well as of the bridge are oriented nearly parallel to each other. Reduction of the length of the bridge by eliminating one benzene ring gives a reduction of d' by 0.3 nm. A dense packing of these twins with an associated interdigitation leads to a structural model that is very similar to that described in figure 4.

Summarizing, we can conclude that the molecules of the twins which are bound lateral-lateral by long spacers exist in the nematic phase in a special conformation which allows us to recognize the trend to an effective rod-like shape. Nevertheless, the




Figure 5. Molelcular model of compound 25.

deviations from the classical rod-like shape are so strong that the explanation of the nematic state of these compounds does not seem possible by means of the molecular statistical theories for rod-like molecules [22]. The molecular statistical theories which in the present state include rod-like molecules as well as disc-like species [23] need a further extension to lath-like compounds.

There are twins consisting of two disc-like moieties linked by various spacers [24, 25]. In contrast with the results in our new compounds, the spacers in these substances possess elongated conformation [24, 25].

#### Appendix

### Synthesis of the compounds

The reaction of 2,5-bis-(4-*n*-octyloxybenzoyloxy)-benzaldehyde [26] with 2-(4-*n*-hexylphenyl)-propane-1,3-diol yields compound 14. All other compounds have been obtained by acylation of the appropriate hydroxy or amino substituted components with 2,5-bis(4-*n*-octyloxybenzoyloxy)-benzoylchloride [18]. The  $\alpha,\omega$ -diamines needed for the synthesis of substances 17-25 are commercially available. The melting temperatures of the new intermediate products are listed in table 6.

The substituted benzylalcohols 1a-9a, 16a, 30 and 31a can be obtained by reduction of the corresponding formyl compounds with sodium borohydride. The substituted phenoxyethanols 10a-12a, 26a-29a and 32a have been synthesized using known routes by reaction of phenols with chloroethanol in alkaline medium. Compound 1.3a has been produced by condensation of 2-(4-methoxybenzylidene)cyclohexanone with 4-(2-hydroxyethoxy)-benzaldehyde. The reaction of the same aldehyde with 3-n-heptyl-4-oxo-thiazolidine-2-thione [27] yielded 15a. The esterification of the intermediates with 2,5-bis-(4-n-octyloxybenzoyloxy)-benzoylchloride was performed in toluene by addition of triethylamine and catalytic amounts of 4-dimethylaminopyridine.

Table 6. Phase behaviour of intermediate products (the numbers are given in relation to the<br/>end products with the designation 'a'). Temperatures are in °C.

	n	Melting point/°C
1a	4	100
2a	5	85
3a	6	84
4a	7	81.5
5a	8	85
6a	9	84
7a	10	84.5

8a	н <sub>17</sub> с <sub>8</sub> о-{сн <sub>2</sub> он	C 48 I
9a	н <sub>17</sub> с <sub>8</sub> 0-()-соо-()-соо-()-сн <sub>2</sub> он	C 148 N 199 I
10a	NC	C 127·5 (N 126) I
1 <b>1a</b>	02N-()-Осн2сн2он	m.p. 131
12a	н <sub>13</sub> с <sub>6</sub>	m.p. 76
13a	н₃со-⟨◯−сн-↓Сн-⟨◯−осн₂сн₂он	C 144 N 181 I
15a	<sup>н</sup> 15 <sup>С</sup> 7 о s=Ҳ <sub>s</sub> ∕>-сн-(◯)-осн₂сн₂он	m.p. 97
16a	H <sub>9</sub> C <sub>4</sub> - (H) - CH <sub>2</sub> OH	m.p. 133

HOCH <sub>2</sub> CH <sub>2</sub> O	ОСН2СН2—ОН
	R

26a	R = H	m.p. 107
27a	$\mathbf{R} = \mathbf{Cl}$	m.p. 70
28a	$R = CH_3$	m.p. 85
29a	$R = C_2 H_5$	m.p. 58
30a	HOCH <sub>2</sub> CH <sub>2</sub> OH	m.p. 119

31a

32a

HO 
$$-CH_2$$
  $-CH_2OH$   
OCH<sub>3</sub>  
HOCH<sub>2</sub>CH<sub>2</sub>O  $-OCH_2CH_2OH$ 

m.p. 217

m.p. 165

#### References

- [1] VORLÄNDER, D., 1924, Chemische Kristallographie der Flüssigkeiten (Akademische Verlagsgesellschaft), p. 15.
- [2] DEMUS, D., DEMUS, H., and ZASCHKE, H., 1974, Flüssige Kristalle in Tabellen (Deutscher Verlag für Grundstoffindustrie).
- [3] DEMUS, D., and ZASCHKE, H., 1984, Flüssige Kristalle in Tabellen, Vol. II (Deutscher Verlag für Grundstoffindustrie).
- [4] GRIFFIN, A. C., and BRITT, T. R., 1981, J. Am. chem. Soc., 103, 4957.
- [5] GRIFFIN, A. C., VALDYA, S. R., HUNG, R. S. L., and GORMAN, S., 1985, Molec. Crystals liq. Crystals Lett. 1, 131.
- [6] JUNG-IL JIN, OH, H. T., and PARK, J. H., 1986, J. chem. Soc Perkin Trans., 343.
- [7] HOGAN, J. L., IMRIE, C. T., and LUCKHURST, G. R., 1988, Liq. Crystals, 3, 645.
- [8] GRIFFIN, A. C., and SAMULSKI, E. T., 1985, J. Am. chem. Soc., 107, 2975.
- [9] TORIUMI, H., FURUYA, H., and ABE, A., 1985, Polym. J., 17, 895.
- [10] MALTHETE, J., BILLARD, J., and JACQUES, J., 1975, C. r. Acad. Sci., Paris, C, 281, 333.
- [11] MALTHETE, J., 1983, C. r. Acad. Sci., Paris, Sér. II, 296, 435.
- [12] GRIFFIN, A. C., THAMES, S. F., and BONNER, M. S., 1977, Molec. Crystals liq. Crystals, 34, (Lett.) 135.
- [13] GRIFFIN, A. C., BUCKLEY, N. W., HUGHES, W. E., and WERTZ, D. L., 1981, Molec. Crystals liq. Crystals, 64, (Lett.) 139.
- [14] DEHNE, H., ROGER, A., DEMUS, D., DIELE, S., KRESSE, H., PELZL, G., WEDLER, W., and WEISSFLOG, W., 1989, Liq. Crystals (in the press).
- [15] WEISSFLOG, W., and DEMUS, D., 1983, Crystal Res. Technol., 18, K21. Ibid., 19, 55 (1984).
  DEMUS, D., HAUSER, A., ISENBERG, A., POHL, M., SELBMANN, C., WEISSFLOG, W., and WIECZOREK, S., 1985, Crystal Res. Technol., 20, 1413. DEMUS, D., DIELE, S., HAUSER, A., LATIF, I., SELBMANN, C., and WEISSFLOG, W., 1985, Crystal. Res. Technol., 20, 1547.
  WEISSFLOG, W., and DEMUS, D., 1985, Molec. Crystals liq. Crystals, 129, 235.
  WEISSFLOG, W., WIEGELEBEN, A., and DEMUS, D., 1985, Mater. Chem. Phys., 12, 461.
  WEISSFLOG, W., WIEGELEBEN, A., DIELE, S., and DEMUS, D., 1984, Crystal Res. Technol., 19, 583. DIELE, S., ROTH, K., and DEMUS, D., 1986, Crystal Res. Technol., 21, 97.
  WEISSFLOG, W., DIELE, S., and DEMUS, D., 1986, Mater. Chem. Phys., 15, 475.
- [16] WEISSFLOG, W., SCHLICK, R., and DEMUS, D., 1981, Z. Chem., 21, 452.
- [17] WEISSFLOG, W., and DEMUS, D., 1985, Molec. Crystals liq. Crystals, 129, 235.
- [18] WEISSFLOG, W., and DEMUS, D., 1988, Liq. Crystals, 3, 275.
- [19] DIELE, S., WEISSFLOG, W., PELZL, G., MANKE, H., and DEMUS, D., 1986, Liq. Crystals, 1, 101
- [20] WEISSFLOG, W., and DEMUS, D. (in preparation).
- [21] DE VRIES, A., 1970, Molec. Crystals liq. Crystals.
- [22] COTTER, M. A., 1983, Molec. Crystals liq. Crystals, 97, 29.
- [23] SINGH, K., SINGH, U. P., and SINGH, S., 1988, Liq. Crystals, 3, 617.
- [24] LILLYA, C. P., and MURTHY, Y. L. N., 1985, Molec. Crystals liq. Crystals Lett., 2, 121.
- [25] KREUDER, W., RINGSDORF, H., HERRMANN-SCHÖNHERR, O., and WENDORFF, J. H., 1987, Angew. Chem. Int. Edn Engl., 26, 1249.
- [26] WEISSFLOG, W., PELZL, G., and DEMUS, D., 1986, Crystal Res. Technol., 21, 117.
- [27] WEISSFLOG, W., MÖCKEL, P., KOLBE, A., KRESSE, H., PELZL, G., MOHR, K., and ZASCHKE, H., 1984, J. prakt. Chem., 326, 457.